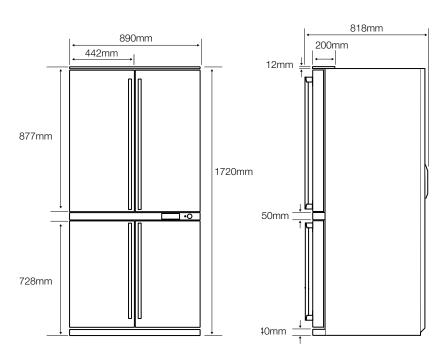
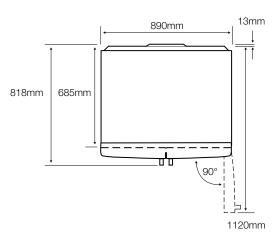
## dimensions and installation guide

## electrolux four door fridge

model EQE6207SD





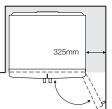
## Minimum Recommended Airspaces





NOTE: Doors are designed to sit proud of cabinetry (not flush).

When positioned in a corner area, spacing of at least 325mm on the sides will allow the doors to open enough to enable removal of the crisper bins and shelves.



## **IMPORTANT**

This is a guide of product dimensions only. For complete installation instructions, refer to the manual provided with product.

