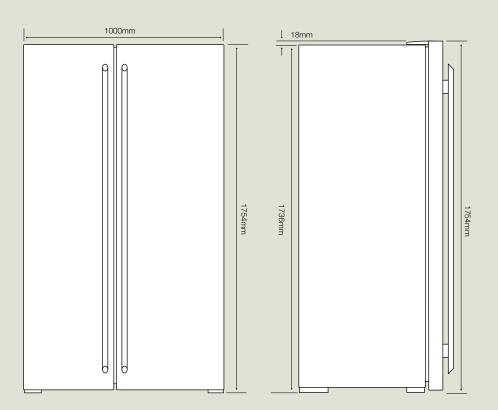
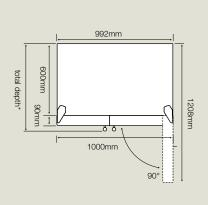
## dimensions and installation guide

electrolux large side by side refrigeration

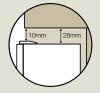
models ESE6977SC, ESE7007SC, ESE7007BA





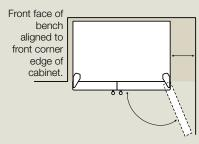
ESE6977SC, ESE7007SC	740
ESE7007BA	743

## **Recommended Airspaces**









When positioned in a corner area, spacing of at least 300mm on the fridge side and 250mm on the freezer side w ll allow the doors to open enough to enable the removal of the crisper bins and shelves.

## **IMPORTANT**

This is a guide of product dimensions only. For complete installation instructions, refer to the manual provided with product.

Thinking of you

Electrolux